



# Police Shooting Statistics and Public Support for Police Reforms

Kaylyn Jackson Schiff<sup>1</sup>, Tom S. Clark<sup>2</sup>, Adam N. Glynn<sup>3</sup>, Michael Leo Owens<sup>2</sup>, Anna Gunderson<sup>4</sup> and Eric Dobbie<sup>2</sup>

<sup>1</sup>Department of Political Science, Purdue University, West Lafayette, IN, USA, <sup>2</sup>Department of Political Science, Emory University, Atlanta, GA, USA, <sup>3</sup>Departments of Political Science and Quantitative Theory and Methods, Emory University, Atlanta, GA, USA and <sup>4</sup>Department of Political Science, Louisiana State University, Baton Rouge, LA, USA

Corresponding author: Kaylyn Jackson Schiff; Email: schiffk@purdue.edu

#### Abstract

Does providing information about police shootings influence policing reform preferences? We conducted an online survey experiment in 2021 among approximately 2,600 residents of 10 large US cities. It incorporated original data we collected on police shootings of civilians. After respondents estimated the number of police shootings in their cities in 2020, we randomized subjects into three treatment groups and a control group. Treatments included some form of factual information about the police shootings in respondents' cities (e.g., the actual total number). Afterward, respondents were asked their opinions about five policing reform proposals. Police shooting statistics did not move policing reform preferences. Support for policing reforms is primarily associated with partisanship and ideology, coupled with race. Our findings illuminate key sources of policing reform preferences among the public and reveal potential limits of information-driven, numeric-based initiatives to influence policing in the US.

Keywords: policing; police shootings; police reform; survey experiment

Over the last decade, journalists (e.g., the Washington Post) and activists (e.g., Mapping Police Violence) have labored to identify and publicize the total and annual numbers of people shot by the police in the US. Notable shootings of civilians by police and other incidents of police violence motivate them. They seek to make transparent and increase numeracy about police harms against civilians and to inform public debates and policymaking. Do information-driven, numeric-based initiatives about police harms move mass opinion regarding policing reform preferences?

This article has earned badges for transparent research practices: Open Data and Open Materials. For details see the Data Availability Statement.

<sup>©</sup> The Author(s), 2023. Published by Cambridge University Press on behalf of American Political Science Association. This is an Open Access article, distributed under the terms of the Creative Commons Attribution licence (http://creativecommons.org/licenses/by/4.0/), which permits unrestricted re-use, distribution and reproduction, provided the original article is properly cited.

Scholars debate whether the provision of information about the practices of government agents influences public opinion (Green et al., 2011; Hopkins, Sides, and Citrin, 2019), including public attitudes toward criminal justice policy, inclusive of policing (Pickett, 2019). Information-provision studies about policing and policy attitudes exist (Peyton, Weiss, and Vaughn, 2022; McLean and Nix, 2022; Mullinix and Norris, 2019; Vaughn, Peyton, and Huber, 2022; Hansen and Navarro, 2023). None examine whether factual numeric information about police shootings of civilians moves public preferences about policing reforms.

We conducted a preregistered survey experiment in 2021 through YouGov. It employed factual data about police shootings we obtained from the official records of 10 municipal police departments in the US. We anticipated that giving subjects concrete statistics on police shootings in their cities would provide new information that would affect support for a variety of police reforms under consideration or implementation in cities across the nation. Providing statistics on police shootings did not change policy preferences. Instead, partisanship and ideology, linked with race, were strongly associated with police reform preferences.

## Information, perceptions, and preferences

It is difficult to know the precise effect of information provision on public perceptions and preferences, partly because individuals have many options for receiving and consuming information. Survey experiments are a way to investigate causal relationships between information provision and preference movement. Regarding policing, multiple experiments have exposed subjects to factual and stylized information about policing (e.g., crime rates), along with photographs and videos, mock news stories, and other means, to identify whether information provision has discernible and lasting effects on public perceptions (e.g., public safety) and preferences (e.g., diversifying the racial composition of police officers) (Shi, 2022; Larsen and Olsen, 2020; Mummolo, 2018; Wozniak, Drakulich, and Calfano, 2021; Mullinix, Bolsen, and Norris, 2021; Reinka and Leach, 2017). Extant results provide mixed evidence regarding whether, and the degree to which, numeric information provision alters knowledge, views, and preferences regarding policing. For instance, correcting misperceptions about burglary rates greatly reduces misinformation about community-level crime (Larsen and Olsen, 2020), while correcting misperceptions about trends in homicides may not alter criminal justice policy preferences (Esberg, Mummolo, and Westwood, 2020).

If there is an emerging consensus from experiment-based studies of policing, it is twofold: "[A]cross a variety of contexts, individuals typically update their beliefs in the direction of the evidence they receive. The belief changes induced by information provision experiments do not, however, always have downstream effects on relevant attitudes and behaviors" (Peyton, Weiss, and Vaughn, 2022, 3).<sup>2</sup> Substantive differences between detailed information about a single police-civilian

<sup>&</sup>lt;sup>1</sup>Preregistration through OSF: https://osf.io/j5pc9/.

<sup>&</sup>lt;sup>2</sup>Generally, the provision of numeric information produces little to no changes in public (mis)perceptions of political phenomena that we would assume change as knowledge of politically relevant numbers increases (Lawrence and Sides, 2014; Hopkins, Sides, and Citrin, 2019; Joslyn and Haider-Markel, 2018).

encounter and broader statistical information about police behavior may account for the imbalance. This represents a distinction between episodic framing, which focuses on particular cases, and thematic framing, which emphasizes aggregate trends, general patterns, or the broader context (Iyengar, 1994; Norris and Mullinix, 2020). Many information provision experiments by scholars leverage episodic framing, while information-driven initiatives of journalists and activists to influence public opinion and police practices employ thematic framing.

Our study examines individual reactions to factual information about police behavior. It tests whether making aggregate, thematic information about police shootings transparent influences public preferences for reforming policing. In the experiment, factual statistics are indicators of local police behavior, providing benchmarks for considering the need to reform policing. Our primary hypothesis is that respondents who receive factual information about police shootings of civilians in their local communities will be more supportive of police reforms than respondents who do not receive such information.

We explore the effect of local police behavior on support for policing reforms, even as local political behavior and attitudes nationalize in the US (Hopkins, 2018). Amid nationalization, localities still produce policies independent of national politics on a number of issues. Locally, there is "a variety of political issues with disparate spatial impacts, issues that have the potential to give rise to distinctive, localized political decisions" (14) and local political agendas and decision-making processes (Barari and Simko, 2021). The issue of police shootings is one of them. Moreover, while national media coverage of police shootings nationalizes the subject, news coverage of *local* issues may abate nationalization of political knowledge and behavior (Moskowitz, 2021). Given that local media outlets in big cities routinely report on local police behavior and shootings, we assume that individuals form opinions about policing reform preferences partly based on local news consumption and from their knowledge of their local police more than their perceptions of police elsewhere, which is logical for issues involving numeracy and "objective' indicators" (Wong, 2007, 410).

Individuals may interpret factual information about local police shootings as evidence of excessive police violence (*police excess*) in their cities; others may interpret the same information as evidence that policing is dangerous work (*police danger*). Anticipating heterogeneity in individuals' reactions to police shooting statistics, we also hypothesize that, relative to control, respondents learning there were more (fewer) shootings in their city will increase (decrease) their support for police reforms (*police excess* mechanism) or, alternatively, decrease (increase) their reform support (*police danger* mechanism).

Knowing encounters with and attitudes about policing vary by race (Jefferson, Neuner, and Pasek, 2021; Porter, Wood, and Cohen, 2021; Pickett, Graham, and Cullen, 2022), we expect that generally, Black Democrats will interpret factual information from a police excess perspective, while white Republicans will interpret information from a police danger view. Finally, we expect case-specific information about the individuals police shot (armed or unarmed) and/or the outcomes of their shootings (fatal or nonfatal for victims) to condition responses. Given widespread media attention to unarmed victims of police violence and popular interpretations of unarmed victims as "innocents" (McGowen and Wylie, 2020; Burch, 2022), we

hypothesize a positive association between the unarmed shooting rate in respondents' local communities and respondents' support for police reforms. Our expectations regarding the receipt of information regarding fatal shootings are mixed.

SI Section A.2 elaborates on our preregistered hypotheses.

## **Empirical approach**

Our survey experiment, administered through YouGov, included 2,575 adult residents of 10 large US cities: Dallas, Houston, Jacksonville, Los Angeles, New York City, Philadelphia, Phoenix, San Antonio, San Diego, and San Jose.<sup>3</sup> We obtained municipal records of police shootings of civilians in those cities in 2020.

We began by asking survey respondents to estimate the number of civilian police officers shot in their cities during 2020.<sup>4</sup> Afterward, respondents were randomly assigned to a control group or one of three treatment groups. Treatments included factual, city-specific information from our collection of police shooting records: (1) number of people shot in 2020, (2) number of people shot in 2020 and fatal and nonfatal shooting rates, or (3) number of people shot in 2020 and the rates of shootings of armed and unarmed civilians. The control group did not receive additional information.

We then asked respondents about their support for five common policing reforms US cities are considering or implementing: limiting police involvement in traffic stops, limiting police involvement in mental health emergencies, reducing police use of no-knock warrants, reducing qualified immunity protections, and giving civilian oversight boards powers to hold police officers accountable for misconduct.

SI Section A.3 describes our collection of police records and IRB-approved experimental design, including details about the sample, ethics, treatments, outcome measures, and analytic strategy.

## Results

## Providing police shooting statistics does not change policing reform preferences

We find that providing factual information on police shootings of civilians does not change support for police reforms. This is true regardless of the statistics provided, across reform proposals, and across cities. In particular, we observe no evidence that individuals update based on their priors as expected – on average, respondents who overestimated the number of shootings did not decrease their support for police reforms, and respondents who underestimated the number of shootings did not increase their support for police reforms. Figure 1 plots standardized treatment effect estimates and interactions of interest, showing none of the effects are statistically significant when accounting for multiple testing.<sup>5</sup> We determined

<sup>&</sup>lt;sup>3</sup>We selected the sample size based on the sampling ability of YouGov in the 10 cities and in accordance with power analyses on pilot data showing sufficient power for minimum detectable effects of 0.147–0.150 standard deviations (see SI Section A.3.5).

<sup>&</sup>lt;sup>4</sup>SI Section A.6 details shooting estimates and their associations with demographics and other variables. <sup>5</sup>See SI Section A.4 for tables of results from the tests of our preregistered hypotheses. SI Section A.7 also provides details about how we assessed respondent attentiveness, as well as potential differences in the length of time that respondents in the treatment and control groups spent engaging with the survey.

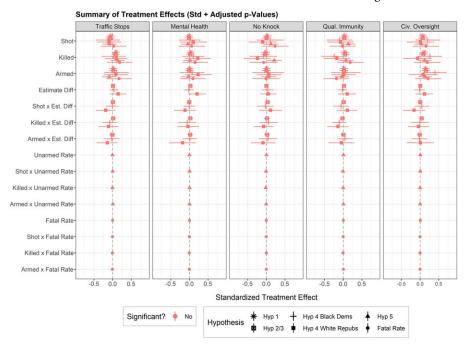


Figure 1. Summary of experimental results.

Note: All results with covariates available in SI Tables A2 to A10. Means of outcome variables by treatment also reported in SI Table A1.

statistical significance using the Benjamini–Hochberg correction on the ordered list of *p*-values for 190 estimates, with a false discovery rate of 0.05.<sup>6</sup> Additionally, the magnitudes of the main effect estimates are small, with most (89%) less than 0.2 standard deviations. Our results comport with prior findings that individuals do not update policy preferences according to relevant local conditions.

Even among the subsets of respondents we anticipated would exhibit evidence of the *police excess* and *police danger* mechanisms – Black Democrats and white Republicans, respectively – preferences were unresponsive to shooting statistics. In addition, respondents were unresponsive to the magnitude of statistics that, arguably, evince questionable police behavior, namely the rates of unarmed civilians shot and fatal shootings.

Probing the null results, we conducted *exploratory* tests aimed at uncovering treatment effects among subsets of individuals, particularly (a) respondents who provided high overestimates or low underestimates of police shootings in their cities, (b) attentive respondents<sup>7</sup>, and (c) respondents who self-identified as independents and may not have had strong partisan reasons for maintaining policy preferences in the face of new information. We find, as presented in SI Section A.5,

<sup>&</sup>lt;sup>6</sup>The results are identical using other common values for the false discovery rate (e.g., 0.1 or 0.2). We would need to accept a false discovery rate of 0.47 to produce significant findings.

<sup>&</sup>lt;sup>7</sup>We used an attention-check question from Berinsky et al. (2021). Tables A13, A4, and A14 in the SI show that treatment effects do not significantly vary by attentiveness.

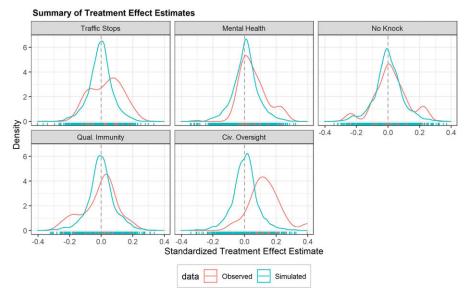


Figure 2. Density plots of observed and simulated main effect estimates.

that the informational treatments largely did not affect the police reform preferences of these individuals.

Not accounting for multiple testing, we found 7 statistically significant treatment effect estimates among the 190 tests used to evaluate our preregistered hypotheses (less than 4%). To assess whether these significant estimates occurred by chance, we conducted 100 simulations in which we performed all of our main tests on data constructed through random sampling from the control group. Across the 100 simulations, the average number of significant estimates was 5.7, and 25% found 7 or more significant results. This suggests that if our treatments truly had no effect on policy preferences, it would have been unsurprising to find the number of significant results that we found. Additionally, Figure 2 shows density plots of the standardized treatment effect estimates by outcome measure for our actual, observed data and for the simulated data. Figure 2 reveals that the distributions of the observed and simulated main effect estimates are very similar. Because the simulated estimates were produced from only the (untreated) control group, the similarity in the distributions suggests that the observed treated respondents behaved, on average, no differently than they would have behaved in control without the informational interventions. Use of the nonparametric combination method (Caughey, Dafoe, and Seawright, 2017) also supports the robustness of our null results (see SI Section A.3) The evidence from these methods, along with the fact that our experiment was sufficiently powered to detect effects as small as 0.15 standard deviations, suggests

<sup>&</sup>lt;sup>8</sup>Kolmogorov–Smirnov tests suggest that the observed and simulated distributions of treatment effect estimates are not significantly different from each other in almost all simulations and for all outcomes except civilian oversight.

that information on police shootings of civilians does not impact individuals' support for police reform.

## Exploratory analysis: what predicts preferences for police reform?


If factual information about police shootings does not move policing reform preferences, what predicts preferences? We find that partisanship and ideology relate to support for policing reforms. Table A16 in SI Section A.5 shows that Republicans and conservatives are less supportive of all five policing reform proposals. Furthermore, respondents that positively evaluate their local police departments are less likely to support policing reforms. Meanwhile, experience with police use of force is associated with increased support for three of five police reform proposals.

Generally, identity-based characteristics of respondents, including the race of respondents, had no effect on police reform preferences. The lack of associations by race, specifically for Black respondents, is surprising, especially in light of the demonstrated "racial divide in fear of the police" in the US (Pickett, Graham, and Cullen, 2022). However, the power of partisanship may squelch the relationship between race and policing preferences. We therefore examined the association between partisanship (measured on a 1–7 scale from Strong Democrat to Strong Republican) and policy preferences separately for Black and non-Black respondents. While we again find evidence that partisanship is strongly associated with policing reform preferences, we now observe heterogeneous effects by race. As Figure 3 shows, support for police reforms declines as partisanship (Republican identification) increases. We observe this pattern for Black and non-Black respondents. But, the rate of decline is steeper for non-Black respondents, suggesting that partisanship has a stronger relationship to police reform attitudes for non-Black respondents than Black respondents.

The differences are clearest among Republicans (partisanship scores of 6 or 7). Table A17 in SI Section A.5 reports corresponding results testing the interaction between partisanship and race. Consistent with the figure, and for three of five outcomes (traffic stops, qualified immunity, and civilian oversight), Republican identification is a significantly stronger, negative factor in support for policing reforms for non-Black respondents compared to Black respondents. Rather than solely determined by partisan cues or policy stances, Black respondents' views on police reform may derive from additional personal and community-based factors. Still, the differences we observe may not be fully explained by disparate contact with law enforcement, as we find no difference in the association of personal or otherwise close contact with police use of force on the policing reform preferences of Black and non-Black respondents (p > 0.63 for all five outcomes).

#### Discussion

Our findings echo prior ones reporting moderate or no change in public opinions after numerical information provision (Hopkins, Sides, and Citrin, 2019; Joslyn and Haider-Markel, 2018; Lawrence and Sides, 2014). Still that the observed pattern of information-invariant preferences extends to policing, a governmental sphere with significant public attention, marked by calls for better public reporting about practices within it, is striking.



**Figure 3.** Partisanship, race, and reform support. *Note*: Full table of results with covariates available as SI Table A.17.

Our results suggest that moving public opinion on commonly proposed police reforms to reduce the number of police shootings is challenging. Our study presented information in a particular manner, and our conclusions are specific to our design. Therefore, our null results do not imply that nothing moves individual-level policing reform preferences, even as they suggest that reporting police shooting statistics may not significantly alter existing attitudes. Perhaps other types and sources of information may prompt attitude change. Accordingly, our results invite further testing of how information about police behavior may shape policing reform preferences.

It is possible that individuals *do* change their preferences in the face of *some* information about police behavior, albeit not the information we provided. Maybe it was too much to expect our study subjects to connect police shooting rates to policing reform proposals (Esberg, Mummolo, and Westwood, 2020). Subjects may not have known how to weigh police shooting statistics against other factors bearing on policing in cities. Perhaps we would have found information-driven effects if we asked about a policy intervention more directly and immediately connected to police shootings (e.g., mandating de-escalation training). Important policy questions, however, do not always benefit from such directly connected information, and the information environment in which individuals acquire political facts and policy recommendations is rarely this simple.

Preferences for police reform may also respond more to episodic information about police shootings, rather than thematic information about them. Norris and Mullinix (2020) find, for instance, that narratives about individuals wrongfully convicted of crimes (episodic framing) move support for police reform, even as factual numbers of exonerations of criminal convictions (thematic framing) do not. Relatedly, narratives about specific police shootings and images associated with them may be more powerful than statistical information at moving police reform preferences (Jones and McBeth, 2010; Reinka and Leach, 2017). Indeed, the names and faces of civilians killed during encounters with police, along with narratives including the details of the type and amount of lethal force used against them, may explain the documented effects of such cases on opinions about policing generally (Mullinix, Bolsen, and Norris, 2021). A future direction is to examine the impact of video- and audio-based information about police use of force on preferences for reforms.

Since we based our experimental treatments on reports by local police departments, it is also possible that subjects did not trust the statistics. If so, that is an opportunity for new experimental research into the forces that influence trust in police reports and official statistics about police shootings, such as the *sources* of this information. If participants are informed of police shooting statistics by local media outlets and civic organizations they trust, for example, perhaps their policing reform preferences change (or hold) (Jerit and Barabas, 2012).

Furthermore, our findings suggest that policing reform preferences are a product of forces greater than the mere provision of facts about policing. Ideology and partisanship are two of the most powerful forces. They may strengthen and constrain preferences as political attitudes and behavior further nationalize. Because policing reform preferences are strongly tethered to ideology and partisanship, perhaps survey participants deemed the factual information we provided superfluous or dismissed it due to cognitive dissonance or motivated reasoning associated with ideology and partisanship.

Plus, we found evidence that evaluations of local police by individuals are important determinants of policing reform preferences, and negative experiences

with police use of force correlate with support for reforms related to directly reducing use of force (i.e., ending kn-knock warrants) or holding police more accountable for it (i.e., ending qualified immunity). Given our evidence that individualized evaluations of local police create strong attachments to preferences about police reforms, experimentally exposing survey respondents to varying communal ratings of local police departments may yield important findings about movement (or lack thereof) in policing reform preferences. Future experimental research should also explore the conditions under which negative experiences with the police inform and influence support for policing reform preferences, as well as whether negative experiences trump or mediate partisanship or ideology.

In light of our findings, does accurately documenting and reporting the number of people police shoot annually in the US remain an important civic task? Yes. Our findings do not undermine that or invite scaling back or shutting down efforts by journalists and activists to reveal police harm against civilians. Cataloging instances of police harm against civilians to determine their substance, scope, and scale perform the important function of "mere description," which is vital to knowing and understanding social phenomena (Gerring, 2012), including the tragic phenomenon of police shootings during police-civilian encounters and the durable disparities of police shootings of civilians by race, class, gender, and age.

Supplementary material. The supplementary material for this article can be found at https://doi.org/10.1017/XPS.2023.30

**Data availability.** Support for this research was provided by the National Science Foundation (Award no. 1946768). The data, code, and any additional materials required to replicate all analyses in this article are available at the Journal of Experimental Political Science Dataverse within the Harvard Dataverse Network, at: doi: 10.7910/DVN/LMWH17.

**Acknowledgments.** We thank Paul Zachary and Josh Tschantret for assisting with the development of this study. We also thank Gabe Lenz, Anna Harvey, Shanto Iyengar, Neil Malhotra, Justin Nix, and Justin Pickett for helpful their comments and feedback.

Competing interests. The authors declare none.

**Ethics statement.** This study was approved by the Institutional Review Board of Emory University (Study no. 00003543). The research adheres to APSA's Principles and Guidance for Human Subjects Research. SI Section A.3.2 provides additional details on the study's sample and ethics.

#### References

**Barari, Soubhik and Tyler Simko**. 2021. "The Asymmetric Nationalization of Local Politics: Partisanship Aligns with Politics in Democratic Cities More Than Anywhere Else." Working Paper.

Berinsky, Adam J., Michele F. Margolis, Michael W. Sances and Christopher Warshaw. 2021. "Using Screeners to Measure Respondent Attention on Self-Administered Surveys: Which Items and How Many?" *Political Science Research and Methods* 9(2):430–37.

Burch, Traci. 2022. "Not All Black Lives Matter: Officer-Involved Deaths and the Role of Victim Characteristics in Shaping Political Interest and Voter Turnout." Perspectives on Politics 20(4):1174–90.

Caughey, Devin, Allan Dafoe and Jason Seawright. 2017. "Nonparametric Combination (NPC): A Framework for Testing Elaborate Theories." *The Journal of Politics* 79(2):688–701.

**Esberg, Jane, Jonathan Mummolo and Sean J. Westwood.** 2020. "Political Misperceptions, Group Identity, and Policy Preferences: Evidence from Criminal Justice Experiments." *Working Paper*.

Gerring, John. 2012. "Mere Description." British Journal of Political Science 42(4):721-46.

- Green, Donald P., Peter M. Aronow, Daniel E. Bergan, Pamela Greene, Celia Paris and Beth I. Weinberger. 2011. "Does Knowledge of Constitutional Principles Increase Support for Civil Liberties? Results from a Randomized Field Experiment." *The Journal of Politics* 73(2):463–76.
- Hansen, Michael A. and John C. Navarro. 2023. "Gender and Racial Gaps in Support for Policing and Correctional Reforms: Are the Gaps a Consequence of Political Partisanship?" *Crime & Delinquency* 69(9):1672–99.
- Hopkins, Daniel J. 2018. The Increasingly United States: How and Why American Political Behavior Nationalized. University of Chicago Press.
- **Hopkins, Daniel J., John Sides and Jack Citrin.** 2019. "The Muted Consequences of Correct Information about Immigration." *The Journal of Politics 81*(1):315–20.
- **Iyengar, Shanto.** 1994. Is Anyone Responsible?: How Television Frames Political Issues. University of Chicago Press.
- **Jefferson, Hakeem, Fabian G. Neuner and Josh Pasek**. 2021. "Seeing Blue in Black and White: Race and Perceptions of Officer-Involved Shootings." *Perspectives on Politics* 19(4):1165–83.
- Jerit, Jennifer and Jason Barabas. 2012. "Partisan Perceptual Bias and the Information Environment." *The Journal of Politics* 74(3):672–84.
- Jones, Michael D. and Mark K. McBeth. 2010. "A Narrative Policy Framework: Clear Enough to Be Wrong?" *Policy Studies Journal* 38(2):329–53.
- Joslyn, Mark R. and Donald P. Haider-Markel. 2018. "Motivated Innumeracy: Estimating the Size of the Gun Owner Population and Its Consequences for Opposition to Gun Restrictions." *Politics & Policy* 46(6):827–50.
- Larsen, Martin and Asmus Olsen. 2020. "Reducing Bias in Citizens' Perception of Crime Rates: Evidence from a Field Experiment on Burglary Prevalence." *The Journal of Politics* 82(2):747–52.
- **Lawrence, Eric D. and John Sides.** 2014. "The Consequences of Political Innumeracy." *Research & Politics* 1(2):1−8.
- McGowen, Ernest B. and Kristin N. Wylie. 2020. "Racialized Differences in Perceptions of and Emotional Responses to Police Killings of Unarmed African Americans." *Politics, Groups, and Identities* 8(2): 396–406.
- McLean, Kyle and Justin Nix. 2022. "Understanding the Bounds of Legitimacy: Weber's Facets of Legitimacy and the Police Empowerment Hypothesis." *Justice Quarterly* 39(6):1287–309.
- Moskowitz, Daniel J. 2021. "Local News, Information, and the Nationalization of US Elections." *American Political Science Review* 115(1):114–29.
- Mullinix, Kevin J. and Robert J. Norris. 2019. "Pulled-Over Rates, Causal Attributions, and Trust in Police." *Political Research Quarterly* 72(2):420–34.
- Mullinix, Kevin J., Toby Bolsen and Robert J. Norris. 2021. "The Feedback Effects of Controversial Police Use of Force." *Political Behavior* 43(2):881–98.
- Mummolo, Jonathan. 2018. "Modern Police Tactics, Police-Citizen Interactions, and the Prospects for Reform." *The Journal of Politics* 80(1):1–15.
- Norris, Robert J. and Kevin J. Mullinix. 2020. "Framing Innocence: An Experimental Test of the Effects of Wrongful Convictions on Public Opinion." *Journal of Experimental Criminology* 16(2):311–34.
- Peyton, Kyle, Chagai M. Weiss and Paige Vaughn. 2022. "Beliefs About Minority Representation in Policing and Support for Diversification." *Proceedings of the National Academy of Sciences* 119(52): e2213986119.
- Pickett, Justin T. 2019. "Public Opinion and Criminal Justice Policy: Theory and Research." Annual Review of Criminology 2(1):405–28.
- **Pickett, Justin T., Amanda Graham and Francis T. Cullen**. 2022. "The American Racial Divide in Fear of the Police." *Criminology* 60(2):291–320.
- **Porter, Ethan V., Thomas Wood and Cathy Cohen.** 2021. "The Public's Dilemma: Race and Political Evaluations of Police Killings." *Politics, Groups, and Identities* 9(1):101–28.
- **Reinka, Mora A. and Colin Wayne Leach**. 2017. "Race and Reaction: Divergent Views of Police Violence and Protest Against." *Journal of Social Issues* 73(4):768–88.
- Schiff, Kaylyn Jackson, Tom S. Clark, Adam N. Glynn, Michael Leo Owens, Anna Gunderson and Eric Dobbie. 2023. Replication Data for: Police Shootings Statistics and Public Support for Police Reforms. Harvard Dataverse, V3. doi: 10.7910/DVN/LMWH17.

- Shi, Luzi. 2022. "Crime Trend Perceptions, Negative Emotions, and Public Punitiveness: A Survey Experiment of Information Treatment." *Journal of Experimental Criminology* 18:277–95.
- Vaughn, Paige E., Kyle Peyton and Gregory A. Huber. 2022. "Mass Support for Proposals to Reshape Policing Depends on the Implications for Crime and Safety." Criminology & Public Policy 21(1):125–46.
- Wong, Cara J. 2007. "Little' and 'Big' Pictures in Our Heads: Race, Local Context, and Innumeracy About Racial Groups in the United States." *Public Opinion Quarterly* 71(3):392–412.
- Wozniak, Kevin H., Kevin M. Drakulich and Brian R. Calfano. 2021. "Do Photos of Police-Civilian Interactions Influence Public Opinion About the Police? A Multimethod Test of Media Effects." *Journal of Experimental Criminology* 17(2):1–27.

Cite this article: Schiff KJ, Clark TS, Glynn AN, Owens ML, Gunderson A, and Dobbie E. Police Shooting Statistics and Public Support for Police Reforms. *Journal of Experimental Political Science*. https://doi.org/10.1017/XPS.2023.30